

Disclaimer



Leaders in energy infrastructure

The information contained in this confidential document ("Presentation") has been prepared by InfraStrata PLC (the "Company"). It has not been verified and is subject to material updating, revision and further amendment. This Presentation has not been approved by an authorised person in accordance with Section 21 of the Financial Services and Markets Act 2000 and therefore it is being delivered for information purposes only to a very limited number of persons and companies who are persons who have professional experience in matters relating to investments and who fall within the category of person set out in Article 19 of the Financial Services and Markets Act 2000 (Financial Promotion) Order 2005 (the "Order") or are high net worth companies within the meaning set out in Article 49 of the Order or are otherwise permitted to receive it. Any other person who receives this Presentation should not rely or act upon it. By accepting this Presentation and not immediately returning it, the recipient represents and warrants that they are a person who falls within the above description of persons entitled to receive the Presentation. This Presentation is not to be disclosed to any other person or used for any other purpose.

While the information contained herein has been prepared in good faith, neither the Company nor any of its shareholders, directors, officers, agents, employees or advisers give, have given or have authority to give, any representations or warranties (express or implied) as to, or in relation to, the accuracy, reliability or completeness of the information in this Presentation, or any revision thereof, or of any other written or oral information made or to be made available to any interested party or its advisers (all such information being referred to as "Information") and liability therefore is expressly disclaimed. Accordingly, neither the Company nor any of its shareholders, directors, officers, agents, employees or advisers take any responsibility for, or will accept any liability whether direct or indirect, express or implied, contractual, tortious, statutory or otherwise, in respect of, the accuracy or completeness of the Information or for any of the opinions contained herein or for any errors, omissions or misstatements or for any loss, howsoever arising, from the use of this Presentation.

Neither the issue of this Presentation nor any part of its contents is to be taken as any form of commitment on the part of the Company to proceed with any transaction and the right is reserved to terminate any discussions or negotiations with any prospective investors. In no circumstances will the Company be responsible for any costs, losses or expenses incurred in connection with any appraisal or investigation of the Company. In furnishing this Presentation, the Company does not undertake or agree to any obligation to provide the recipient with access to any additional information or to update this Presentation or to correct any inaccuracies in, or omissions from, this Presentation which may become apparent.

This Presentation should not be considered as the giving of investment advice by the Company or any of its shareholders, directors, officers, agents, employees or advisers. In particular, this Presentation does not constitute an offer or invitation to subscribe for or purchase any securities and neither this Presentation nor anything contained herein shall form the basis of any contract or commitment whatsoever. Each party to whom this Presentation is made available must make its own independent assessment of the Company after making such investigations and taking such advice as may be deemed necessary. In particular, any estimates or projections or opinions contained herein necessarily involve significant elements of subjective judgment, analysis and assumptions and each recipient should satisfy itself in relation to such matters.

Neither this Presentation nor any copy of it may be (a) taken or transmitted into Australia, Canada, Japan, the Republic of Ireland, the Republic of South Africa or the United States of America (each a "Restricted Territory"), their territories or possessions; (b) distributed to any U.S. person (as defined in Regulation S under the United States Securities Act of 1933 (as amended)) or (c) distributed to any individual outside a Restricted Territory who is a resident thereof in any such case for the purpose of offer for sale or solicitation or invitation to buy or subscribe any securities or in the context where its distribution may be construed as such offer, solicitation or invitation, in any such case except in compliance with any applicable exemption. The distribution of this document in or to persons subject to other jurisdictions may be restricted by law and persons into whose possession this document comes should inform themselves about, and observe, any such restrictions. Any failure to comply with these restrictions may constitute a violation of the laws of the relevant jurisdiction.

Allenby Capital Limited ("Allenby Capital"), which is authorised and regulated in the United Kingdom by the Financial Conduct Authority, is acting as nominated adviser and broker to the Company. Allenby Capital's responsibility as the Company's nominated adviser under the AIM Rules for Nominated Advisers is owed solely to the London Stock Exchange and is not owed to the Company or to any Director or to any other person in respect of their decision to acquire shares in the Company in reliance on any part of this document. Allenby Capital is acting exclusively for the Company and for no one else and will not be responsible to anyone other than the Company for providing the protections afforded to clients of Allenby Capital or for providing advice in relation to the contents of this document or the Company.

Executive Team and Board Of Directors



Leaders in energy infrastructure



John Wood - Chief Executive Officer & Interim Chairman*

John has spent his career managing the design and construction of large energy infrastructure projects; most recently storage and infrastructure developments in Australia.



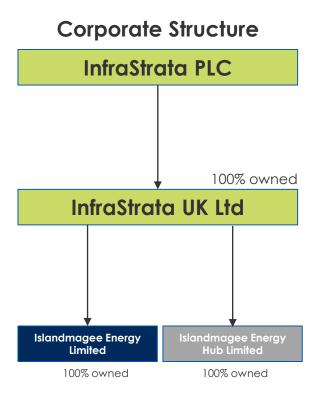
Arun Raman - Non-Executive Director*

A Chartered Accountant, Arun brings valuable experience to the board from Star Energy where he negotiated the commercial gas storage agreements for the Humbly Grove Underground Gas Storage Project.



Andy Duncan - Chief Financial Officer

After 10 years as a Chartered Engineer designing upstream and downstream oil & gas facilities, Andy has progressed through several large banks providing project financing to international energy companies.



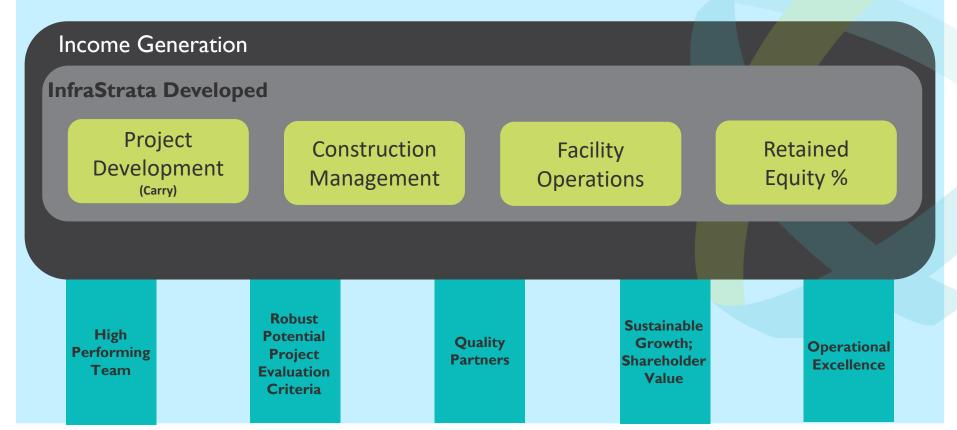
Corporate Strategy



Leaders in energy infrastructure

Our Vision

To be the leading global energy Infrastructure development company



Islandmagee gas Storage Project Overview





Injection & Withdrawal Plant





Leaching Plant





Well Site





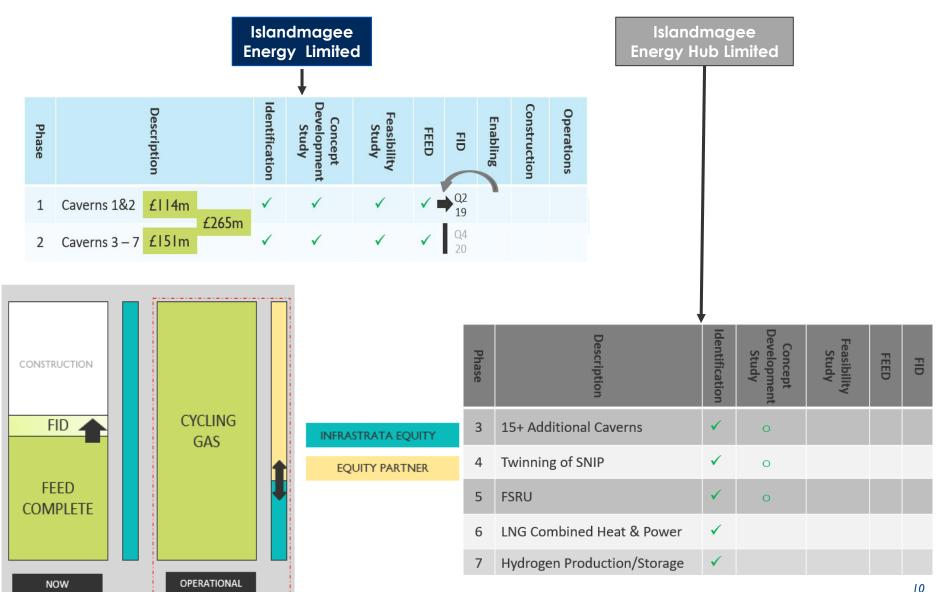
SW Intake & Outfall





Islandmagee Project's **Future Opportunities**





2018 Progress



Leaders in energy infrastructure

Milestone	Month	Description	Who	Status
1	April	Contract Award Costain	InfraStrata	√ - Completed
2	May	Contract Award DEEP	InfraStrata	√ - Completed
3	May	Appointment of Subsurface Expert	InfraStrata	√ - Completed
4	May	Issue FEED schedule, project and quality plans	Costain	√ - Completed
5	May	Current Design Agreed	Costain	√ - Completed
6	June	Current Design Agreed	DEEP KBB	√ - Completed
7	June	Appoint Owners Engineer	InfraStrata	√ - Completed
8	July	Issue Process Flow Diagrams	Costain	√ - Completed
9	August	Gas & Leaching layout review	Costain	√ - Completed
10	August	All Process & Instrumentation Diagrams	Costain	√ - Completed
11	Oct.	Engineering Design Complete	Costain	√ - Completed
12	Oct.	All Investigation work on samples complete	DEEP KBB	√ - Completed
13	Oct.	Cavern Design & Rock Mechanics Complete	DEEP KBB	√ - Completed
14	Nov.	Surface FEED Deliverables & Estimates	Costain	√ - Completed
15	Nov.	Subsurface FEED Deliverables & Estimates	DEEP KBB	√ - Completed
16	Dec.	Submit Reports To EU	InfraStrata	√ - Completed

GLOBAL EXPERT CONTRACTORS ENGAGED









2018 2019

FEED Studies
Surface - Costain
Sub Surface - DEEP KBB

EOI

Enabling Works

ITT Procure Contractor
FID

Update:
ITT Released Dec '18
Enabling Works Anticipated Q1 '19

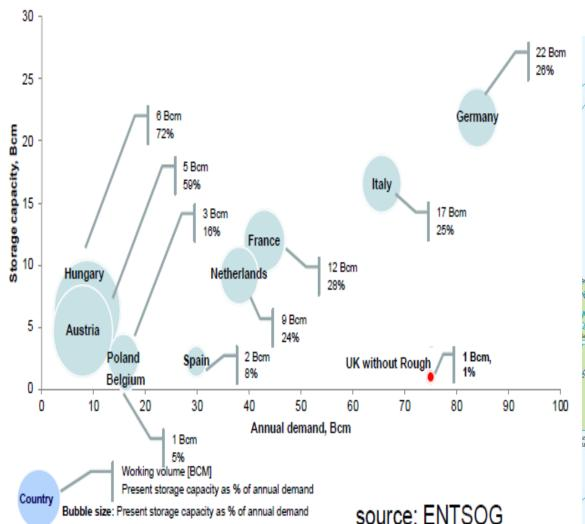
Europe Storage CapacitiesV's Gas Demand

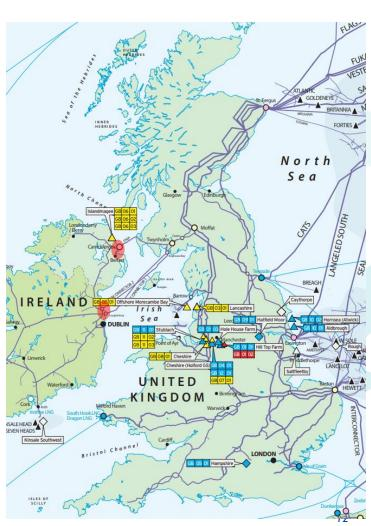
Leaders in energy infrastructure

InfraStrata

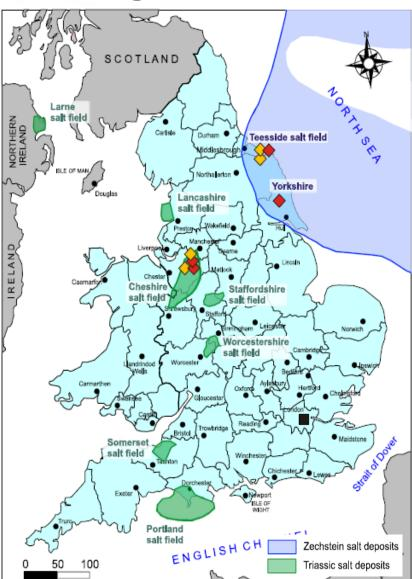
Europe storage capacities vs. gas demand

Ireland – End of the pipe





Gas Storage Projects Existing & Planned





Leaders in energy infrastructure

nTPA
Yes
Yes
No
No
No
Yes
No
No
No
ction
ıct

> Total existing storage capacity: 1.4% of annual UK gas demand

Existing

> Total existing storage capacity available to third parties: 0.60% of annual UK demand

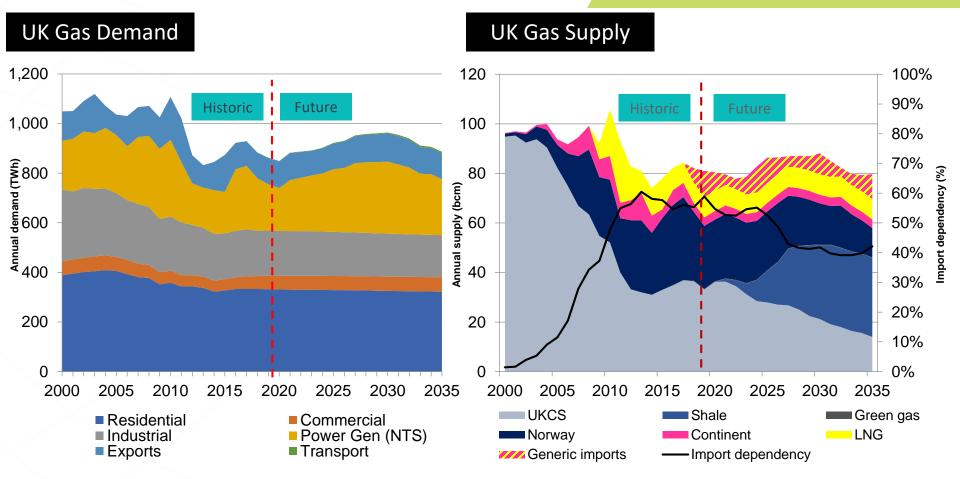
Planned					
Facility	Owner	Capacity Mcm	Planning	FEED	FID
Islandmagee Ph 1&2	Infrastrata	450	Yes	Q4 2018	Q2 2019
Gateway	Stag Energy	1,500	Yes	X	Χ
Deborah	ENI	4,600	Yes	X	Χ
King Street	King Street Energy	300	Yes	X	Χ
Preesall	Halite Energy	600	Yes	X	Χ
Saltfleetby	Wingaz	800	Yes	X	Χ
Whitehill	EON	400	Yes	X	Χ
Baird	Centrica	2,000	Yes	X	Χ
Bains	Centrica	2,000	Yes	Х	X
TOTAL		12,320	Islandmage	ee Ph1&2 14%	6 of Rough void

- Total new storage capacity: 120 Mcm Islandmagee Ph 1
- Total existing + new storage capacity:1,540 Mcm (1.54% of annual UK gas demand)

FRANCE

UK Gas Supply & Demand





- > Residential demand static
- Power Gen increases from 2020 onwards due to new CCGTs
- New age for gas supplementing renewables

- ➤ 2 major variables in the supply stack:
 - > Shale gas
 - Generic imports
- Without shale, import dependency to rise to 70%

^{*} Note above diagrams come from the national grid 10 year projection that is published annually.

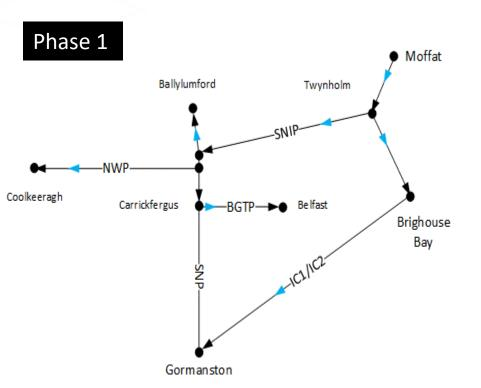
Gas Network Flows

Republic of Ireland Demand

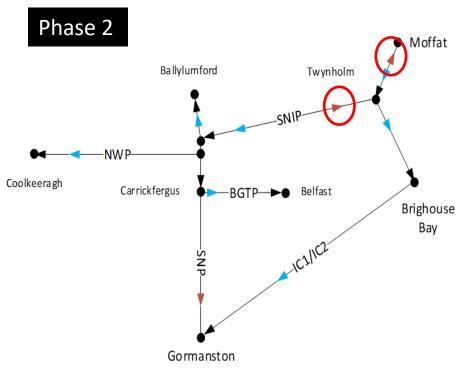
(mscm/d)



Leaders in energy infrastructure



17.0



Location	Winter	Summer	Location	Winter	Summer
SNIP Design Capacity (mscm/d)	8.6	8.6	SNIP Design Capacity (mscm/d)	8.6	8.6
Northern Ireland Demand (mscm/d)	7.3	3.3	IGSF Export Capacity (mscm/d)	22.0 8.0	22.0 8.0
Domestic	4.2	1.8	IGSF Import Capacity (mscm/d)	12.0 6.0	12.0 6.0
Coolkeeragh Power Station	0.9	0.45	Northern Ireland Demand (mscm/d)	7.3	3.3
Ballylumford Power Station	2.2	1.05			

9.4

The above diagrams and statistics have been extracted from the Costain Gas Network Study 7408-0200-075-07-2004 Rev RI

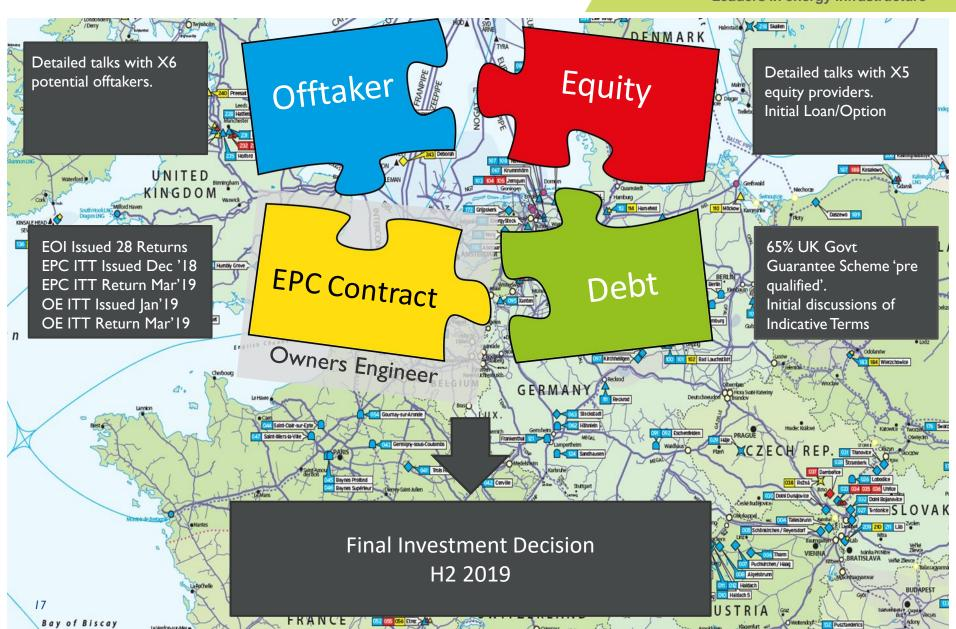
Islandmagee Project Example Cash Flows





The Jigsaw to FID





Example Project Returns



Leaders in energy infrastructure

Equity IRR	21.6%
NPV10	£141.6m
NPV 8	£222.6m
Undiscounted Revenues	£2.67 bn
Undiscounted FCF	£1.68 bn

Project Assumptions include:

26p/therm Gas Storage Fee (indexed),

75% Opex reimbursement

65% project finance leverage with a 3+10 year tenor and a 40% balloon

Summary



GAS MARKET VOLATILITY	Since the closure of the Rough facility Gas volatility has substantially increased in the UK – very little storage exists.	
FEED FINISHED	The FEED (Front End Engineering Design) has been finished, coming in at £65m under original cost estimate.	
CONSTRUCTION READY	The project has all the required permits and licences to commence construction works. Enabling works planned for H1 2019	
FUNDING	Funding discussions to secure equity funding are well advanced, expect FID to be taken in H1	
DURATION	Cavern life span of 40 years plus, giving long steady low risk income stream and attractive economics.	
NEW CONCEPT STUDIES	Additional concept studies to look at more caverns and provide a route to ship gas at volumes required to replace capacity lost by Rough	
INCREASING SHAREHOLDER VALUE	Our aim is to turn income generating & have increased our portfolio to more than the Islandmagee project in 2019	